		<b>LLS</b> BEING
PATHWAY 11	NAME: Teacher:	Class:
CAF GATSBY	RERS	COREME 6

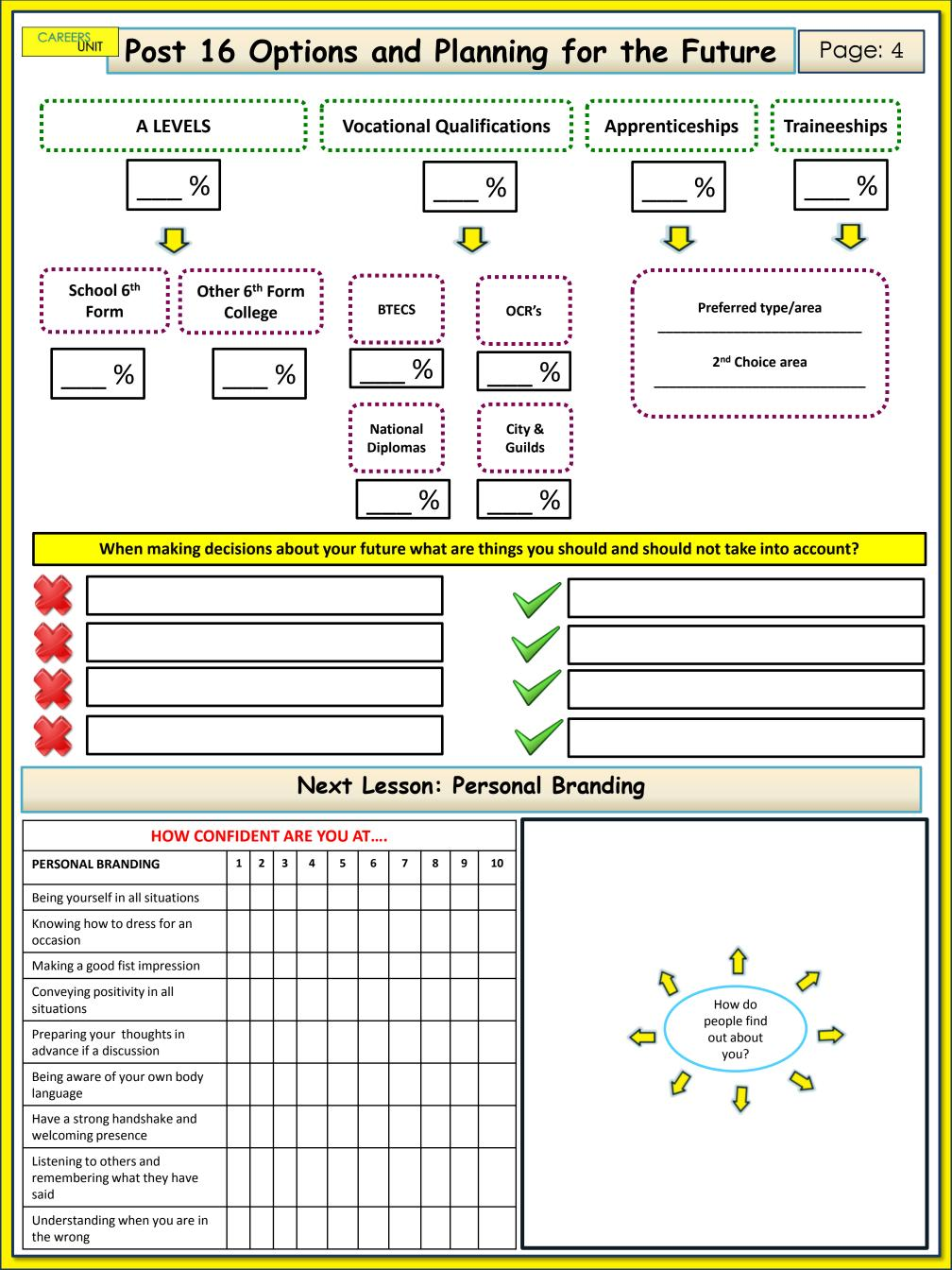
### INTERIM- PRESENTATION & SPAG FEEDBACK

GAISBY BENCHMARKS

SPAG Performance	Descriptor	Targets to move SPAG and presentation of work booklet on
Below Threshold	<u>Common errors in spelling</u> punctuation and grammar hinder written communication. <u>Response does not relate to Q's</u> <u>asked</u> or no response to tasks in booklet. Work booklet is untidy.	<ul> <li>Complete unfinished tasks (Look for stars)</li> <li>Copy out misspelled vocabulary 3 times</li> <li>Neatly colour code tasks</li> <li>Complete Progress Tracker</li> <li>Add punctuation (capital letters, full stops, etc)</li> </ul>
Threshold	Able to spell and punctuate with reasonable accuracy. <u>Some</u> <u>grammatical errors</u> but they don't significantly hinder the work booklet. <u>Limited range</u> of specialist key terms used. Work booklet is untidy and incomplete in places	<ul> <li>Complete unfinished tasks</li> <li>Replace slang terms with more formal English</li> <li>Fully develop your points of view in your responses</li> <li>Proof read work and check for SPAG errors</li> <li>Use a wider range of specialist vocab</li> </ul>
Intermediate	Able to spell and punctuate <u>with considerable accuracy</u> . Learners use rules of grammar with <u>greater control</u> of meaning . <u>Good range</u> of specialist key terms - Pride and care is taken in completion of the work booklet	<ul> <li>Add to completed tasks (Look for + Signs)</li> <li>Develop a wider range of more complex ideas</li> <li>Fully develop your points of view in your responses</li> <li>Ensure every activity is complete in you work booklet</li> <li>Use a wider range of punctuation including colons and semi colons</li> <li>Ensure your points made are supported by evidence and specific examples</li> </ul>
Advanced	Perfectly accurate spelling and grammar throughout . Grammar is effectively used at all points of the work booklet. A wide and accurate range of specialist key terms are used Work booklet is fully completed to the best of your ability. Professional presentation at all times	<ul> <li>Add to completed tasks</li> <li>Ensure your points made are supported by evidence and specific examples</li> <li>Use complex and varied techniques in your writing</li> <li>Ensure every extended written response balances viewpoints in order to fully come to a conclusion.</li> <li>Help support another student in improving their SPAG</li> </ul>

				U	NIT TITLE					
		_		CA	REERS	ШТ		C		ELUM
		<mark>S</mark>			U				Pag	ge: 2
	BAS	ELINE	CONFI	DENCE	E CHEC	CKER				
BEFORE LEARNING THE UNIT	1	2	3	4	5	6	7	8	9	10
	NC				COI	NFIDENT			CON	IDENT
I am aware of the range of options open to me after Y11									1	
I Know where to go for further advice on careers and progression pathways										
I understand the hierarchy of different qualifications										
I am able to explain my own skills and qualities										
I am able to create a plan of action of what I want to do post 16										
I understand the importance of having goals and what should be taken into account when making tough decisions										
I understand what personal branding is										
I am able to list my key core values that define me										
I understand how to build my personal brand and the importance of this										
I know why a Personal Statement is important										
I am able to write my own Personal Statement										
I understand when a Personal Statement may be required										
I understand why a CV is important										
I am confident in creating my own CV										
I understand how to layout a CV and what I should avoid in order to make it look professional										
I understand a stereotypical application process										
I understand the skills needed to be successful in an application										
I understand how to complete the likely sections that appear on an application form										
I understand how to prepare fully during an interview										
I understand the common questions an interviewer may ask										
I would perform well in an interview for something I really wanted										
CURRICULUM CURRICULUM OVERVIEW		earning efore:			Prog Mad	gress le:				

Post	16 Options and	Plannin	g for the Fu	ture	Page: 3
How do these images link?					
Have you thought about life afte	r Year 11?				
What is the difference between	a job and a career?				
LE	VEL		QUALIFICA	TION TYP	
Level 1	Level 4/5		A LEVELS		gree and higher Ioma
Level 2	Level 6	Found	ation degree & Higher Diploma	De	gree
Level 3	Level 7		GCSE's Levels 1-3	GCSE's	Level 4-9
Level 4/5	Level 8	Degree	sters or Post Graduate E.G PGCE (Post Graduate tificate in Education)		HD Philosophy)
OPCENTE "You"	u have to go to univ	versity in	order to get a g	good job in	life"
Argument For		Argu	ments Against		
Your personal opinion :					

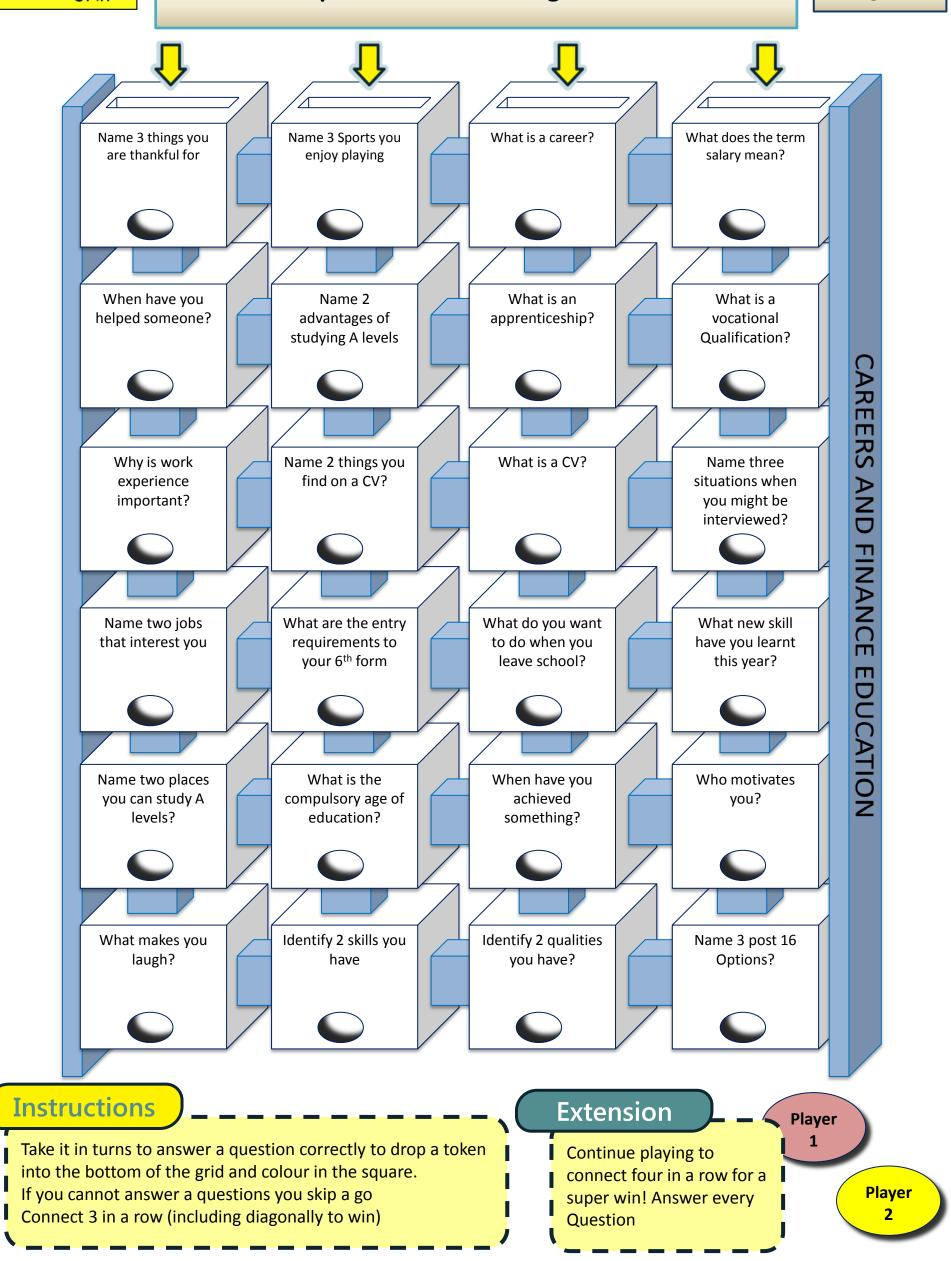


CAREEDINIT Post 16 Options and Plan	ning for the Future Page: 5
GOAL: To make Informed Choices about Post 16 options SUCCESS: All applications completed and acknowledged	
ACTION POINT 1	When will this be completed?
ACTION POINT 2	When will this be completed?
ACTION POINT 3	When will this be completed?
List the people and places you could go to seek further information, suppor	t help and guidance:
How are you feeling?	ACADEMIC PROFILE
What are you most   1     excited about this year?   2	Favourite Subjects   1     2
3	3
What is the most likely Post 16 route you will take?	Strongest subject (s)
What are you most   1     nervous about?	Subjects you would 1 like to improve
2	2
3	

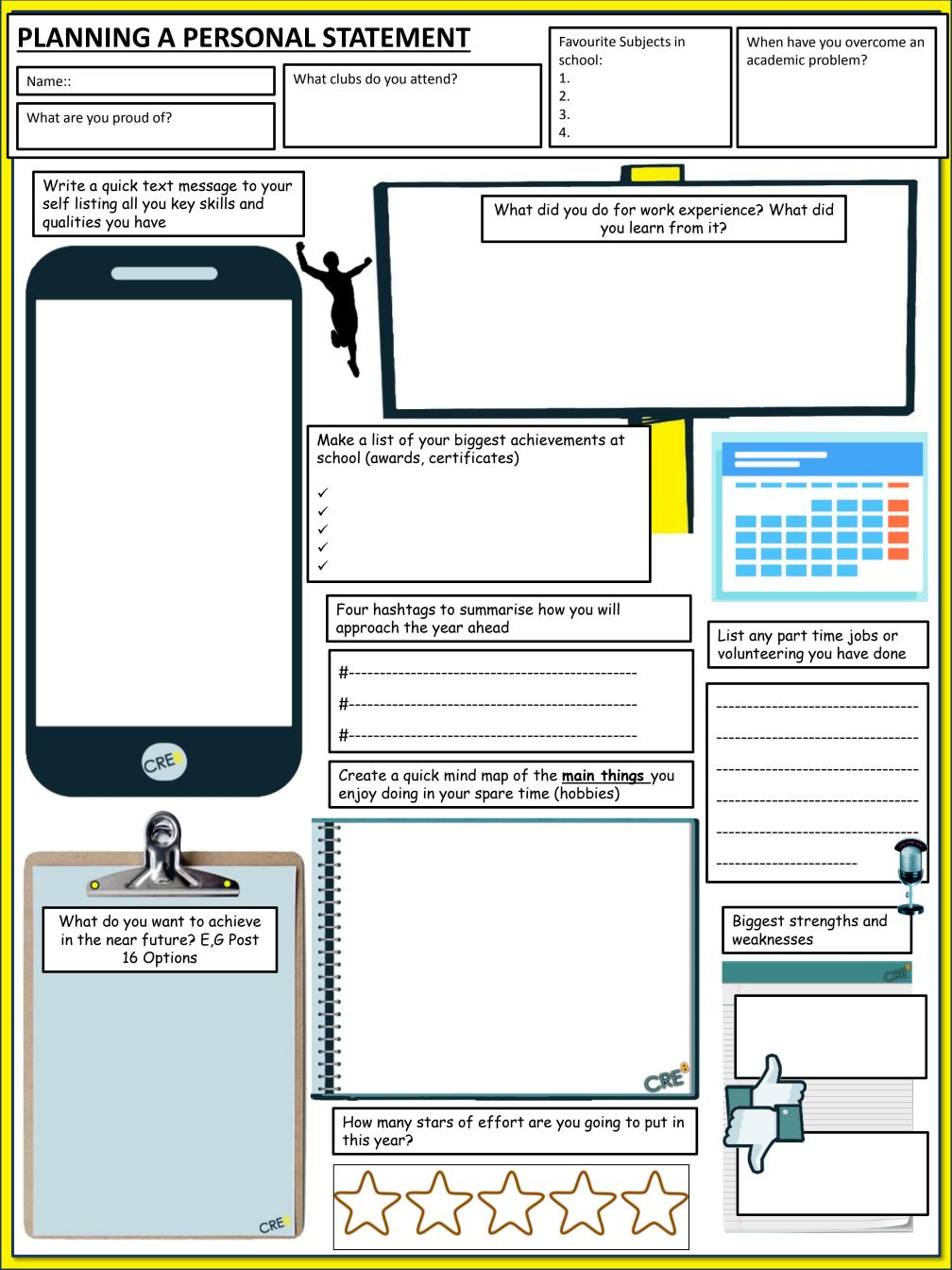
CAREERS

#### Post 16 Options and Planning for the Future

Page: 6



CAREERS NIT		GOAL * PLAN * SUCCESS
What do yo	ou want people to	think about you?
YOUR TOP 7 VALUES		Image / Picture of Job you
2 3		would like
4 5 5		
6 7		What inspires you?
Who are your role models?		
What makes you di	ifferent? Stand out	t? Key skills do you have?
List your four key strengths:	Name fo	our achievements you are proud of



NAME:		What are you applying for?	Tick		
		Sixth Form Place			
		A Part Time Job			
FIRST DRAFT PERSONAL STATEMENT		Apprenticeship or Traineeship			
		University Place			
BRIEF INTRODUCTION					
EDUCATION, SKILLS AN	ND QUALITIES				
WORK EXPERIENCE, HOBBIES AND INTERESTS					
GOALS, AMBITIONS AND P					
		.013			

Curriculum Vitae	Page: 10
Address: Home Tel: Mobile: Email:	Practice CV
Personal Profile	
Skills (only use 3 or 4 you can't be good at everything) ie. (Suggest what you are good at and provide an example for each skill)	
Education and Qualifications         Sept 2015 to present	
Science	
Work Experience or Achievements or Positions of Responsibility (State briefly any work experience & casual employment . You could format duties using bullet points)	
Interests (State what you do in your spare time and any clubs you have belonged to. Employers and colleges will expe creative but don't put down blatant lies!) ie.	ect you to do something – be
References         Head of Key Stage 4       (you could use an employer or someone who knows you        School       for a character reference but NO family members)	well

CAREERS	Making Applications	Page: 11
The Application Process		_
		CRE
Submitting a goo	od application form will increase your chances of getting an interview either for colleg experience	e, a job or work
OPICAL I	'Employers should be obliged to respond to every applicant who has applie regardless of whether that applicant have been shortlisted or not'	
Argument For	Arguments Against	
Your personal o	pinion :	

# CAREERS

# FINAL FEEDBACK

Page: 12

			-	-		
PROJECT & WORK BOOKLET	Grade		Target Grade		Effort	
What went well	You participate fully in the lessons / respond to questions			<ul> <li>You have a positive attitude towards your learning</li> <li>Your behaviour is exemplary</li> <li>You show great team work / leadership skills</li> <li>You are a critical and thoughtful learner</li> <li>You are a reflective student inside and outside the classroom</li> </ul>		
Next Steps	<ul> <li>Ensure all tasks are completed in work booklet</li> <li>Participate more in lessons</li> <li>Explain how you will improve your project work</li> <li>Which behaviours could you focus on?</li> <li>Add further detail to your responses in the work booklet</li> </ul>			<ul> <li>Explain how you can improve your attitude to learning</li> <li>Explain how you can improve your behaviour</li> <li>How can you show better leadership and teamwork skills?</li> <li>Improve SPAG (refer to SPAG Targets)</li> <li>Set yourself two SMART targets for self improvement</li> </ul>		
SPAG	Below Thresh	iold	Threshold	Intermediate	Advance	
Evidence of Next Steps (complete here or refer to where it can be seen)		\$			\$	

## FINAL - PRESENTATION & SPAG FEEDBACK

SPAG Performance	Descriptor	Targets to move SPAG and presentation of work booklet on
Below Threshold	<u>Common errors in spelling</u> punctuation and grammar hinder written communication. <u>Response does not relate to Q's</u> <u>asked</u> or no response to tasks in booklet. Work booklet is untidy.	<ul> <li>Complete unfinished tasks (Look for stars)</li> <li>Copy out misspelled vocabulary 3 times</li> <li>Neatly colour code tasks</li> <li>Complete Progress Tracker</li> <li>Add punctuation (capital letters, full stops, etc)</li> </ul>
Threshold	Able to spell and punctuate with reasonable accuracy. <u>Some</u> <u>grammatical errors</u> but they don't significantly hinder the work booklet. <u>Limited range</u> of specialist key terms used. Work booklet is untidy and incomplete in places	<ul> <li>Complete unfinished tasks</li> <li>Replace slang terms with more formal English</li> <li>Fully develop your points of view in your responses</li> <li>Proof read work and check for SPAG errors</li> <li>Use a wider range of specialist vocab</li> </ul>
Intermediate	Able to spell and punctuate <u>with considerable accuracy</u> . Learners use rules of grammar with <u>greater control</u> of meaning . <u>Good range</u> of specialist key terms - Pride and care is taken in completion of the work booklet	<ul> <li>Add to completed tasks (Look for + Signs)</li> <li>Develop a wider range of more complex ideas</li> <li>Fully develop your points of view in your responses</li> <li>Ensure every activity is complete in you work booklet</li> <li>Use a wider range of punctuation including colons and semi colons</li> <li>Ensure your points made are supported by evidence and specific examples</li> </ul>
Advanced	Perfectly accurate spelling and grammar throughout . Grammar is effectively used at all points of the work booklet. A wide and accurate range of specialist key terms are used Work booklet is fully completed to the best of your ability. Professional presentation at all times	<ul> <li>Add to completed tasks</li> <li>Ensure your points made are supported by evidence and specific examples</li> <li>Use complex and varied techniques in your writing</li> <li>Ensure every extended written response balances viewpoints in order to fully come to a conclusion.</li> <li>Help support another student in improving their SPAG</li> </ul>